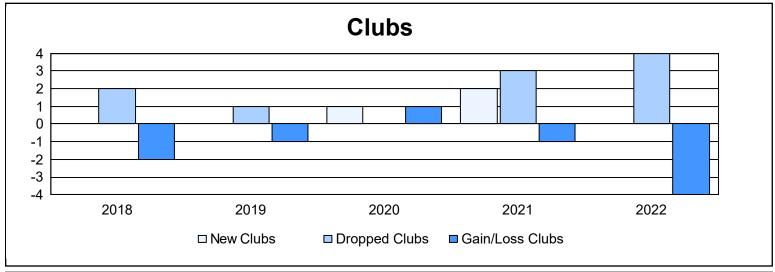
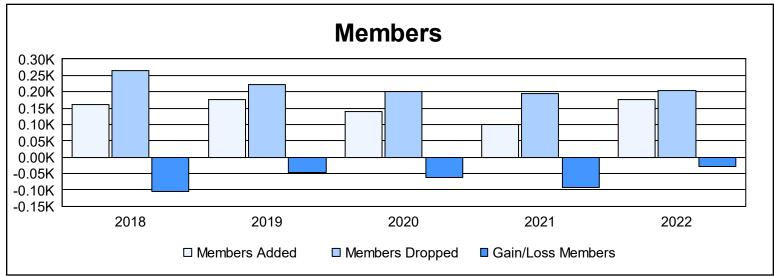
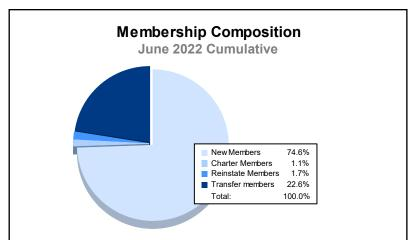
District 103SW As of June 2022 Cumulative

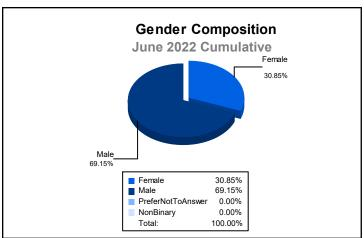
Year	New Clubs	Dropped Clubs	Gain/ Loss Clubs	New Members	Charter Members	Reinstate Members	Transfer Members	Total Member Added	Total Members Dropped	Gain/ Loss Members
2017-2018	0	2	-2	132	0	4	24	160	264	-104
2018-2019	0	1	-1	136	0	11	30	177	223	-46
2019-2020	1	0	1	98	20	4	19	141	202	-61
2020-2021	2	3	-1	43	40	8	8	99	193	-94
2021-2022	0	4	-4	132	2	3	40	177	204	-27
Average	1	2	-1	108	12	6	24	151	217	-66





MBR0065 Page 1 of 2 8/10/2022 3:05:28PM





MBR0065 Page 2 of 2 8/10/2022 3:05:28PM